Very Easy Writing 2





Contents

Scope & Sequence	4
General Unit Guide	6
Meet the Characters	7
Get Ready ·····	8



Me Introducing Myself



PeopleFamily and Friends



Home At Home

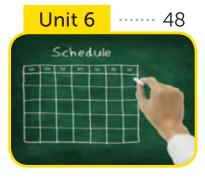


Animals Pets





FoodMy Lunch Box



SchoolMy Timetable



HobbiesFree-Time Activities




My Room My Bedroom



The Body
My Closet
+ Review 2



Vacation Weather



Time Machine Little Me



The FutureCalendar Plans



Appendix

*	The Alphabet		98
*	My Dictionary		99
*	Grammar Not	es	102

Scope & Sequence

Uni	t Topic & Target	Key Words	Structure Builder		
	Get Ready—An overview of	classroom instructions, letters	classroom instructions, letters and sounds, and basic spelling		
1	Me Introducing Myself Using the be verb in basic personal statements	boy, from, girl, her, his, I, my, student	the <i>be</i> verb I am a student. It is not a student.		
2	People Family and Friends Using and in simple sentences	aunt, baby, cousin, daughter, grandfather, grandmother, son, uncle	<i>and</i> family pairs: brother and sister, etc.		
3	Home At Home Using singular and plural noun forms	bathroom, bedroom, chair, downstairs, inside, kitchen, living room, table, towel, outside, upstairs	singular and plural There are two bathrooms . There is one towel .		
4	Animals Pets Using the have verb in simple sentences	bird, kitten, mouse, pet, puppy, rabbit, snake, turtle	the <i>have</i> verb I have two cats.		
		Review 1			
5	Food My Lunch Box Understanding the use of alan/thelsome	apple, candy, cookie, fruit, grapes, juice, sandwich, sweet	a/an/the/some I have an apple.		
6	School My Timetable Associating school subjects with times of the day	art, break, class, hour, lunchtime, math, music, o'clock, science, time	clock times, duration Art class is at one o'clock . Break is one hour .		

Unit	Topic & Target	Key Words	Structure Builder
7	Hobbies Free-Time Activities Constructing positive and negative sentences with the can verb	bicycle, bike, book, draw, kick, paint, read, ride, sing, swim, throw	ability: <i>can</i> I can ride a bike. He cannot ride a bike. She can't ride a bike.
8	My Room My Bedroom Appreciating the difference between this/that/these/those	brush, computer, doll, fan, floor, key, mirror, picture, socks	this/that/these/those This is a doll. Those are dolls.
		Review 2	
9	The Body My Closet Describing clothing with adjective(s) + noun	boots, bright, cap, dress, gloves, long, pants, pretty, ring, short, skirt, square, tie (colors)	adjective(s) + noun I have bright red gloves .
10	Vacation Weather Expressing likes and dislikes about weather	cloudy, cool, snowy, sunny, warm, windy	likes and dislikes I like snowy weather. My sister does not like the beach. She doesn't like the beach.
11	Time Machine Little Me Using regular and irregular simple past verbs to describe earlier life	begin, cry, do, go, learn, live, talk, walk, win	simple past—regular and irregular I talked. I won. I cried.
12	The Future <i>Calendar Plans</i> Expressing future plans with want + to	(months of the year)	want + to In January, I want to ski.
		Review 3	



Me Introducing Myself


Listen and answer the questions.

Track 03

Target

Using the *be* verb in basic personal statements

Log in and meet some new friends.



Warm-Up



Make some notes.

	My name:	
	My age:	
X X	From:	
	Student: Ves/no	

As	k a friend. Super interview question
1.	What is your name?
2	His/Her name is The answer you report to your class
۷.	Are you a boy or a girl? He/She is a
3.	Where are you from?

He/She is from _____



- * I am Bob. = My name is Bob.
- * I am ten.
- = I am ten years old.* I am from France.= I am French.
- Names and countries start with CAPITAL letters.





(A) Listen to the information.

I am a student.

You are a student.

He is a student.

She is a student.

It is not a student.

We are students.

They are students.

You are students.



(B) Write the correct form of be.

- 1. I _____ a boy.
- 3. He _____ a boy.
- 5. It _____ not a boy.



* More practice with *not* is in the workbook.

- 2. You _____ a girl.
- 4. She _____ a girl.
- 6. We _____ boys.



1.	Hello).

He _____ Brian. He _____ from the USA.

2. Hi.

I _____ a girl. I _____ eight.

3. Dear Roberto,

They _____ my friends.

They _____ students.

Complete the sentences.


1. My _____ is Brian.

2. I _____ a boy.

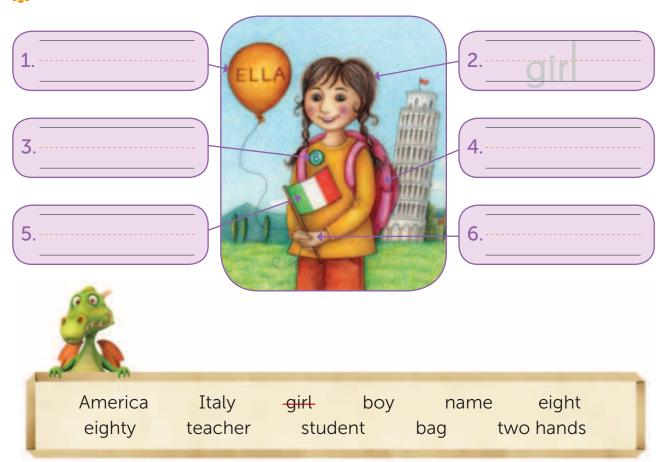
3. ____ am a student.

4. I am _____ the USA.





A Label the picture.



(B) Connect the word partners. Then write them out.

1. he •	• girl	and
2. boy •	• she	and
3. one •	• ten	and
4. you •	· I	and

My Writing Project

A Draw a picture of yourself and label it.

1.	Me	2
3.		4
5		6

B Write about yourself.

- 1. I am ______.

 2. I am ______.

 3. I ______.
- Write about your friend.

