Reading 3



Contents

Part Real Life Unit 01 Canapé? Yes, We Can! 06 **Fiction Unit 02** A Flight Back in Time 12 Fiction Unit 03 **Cleaner, Greener Cities** 18 Non-fiction Unit 04 The Amazing Multiplying Bottle **Non-fiction** 24





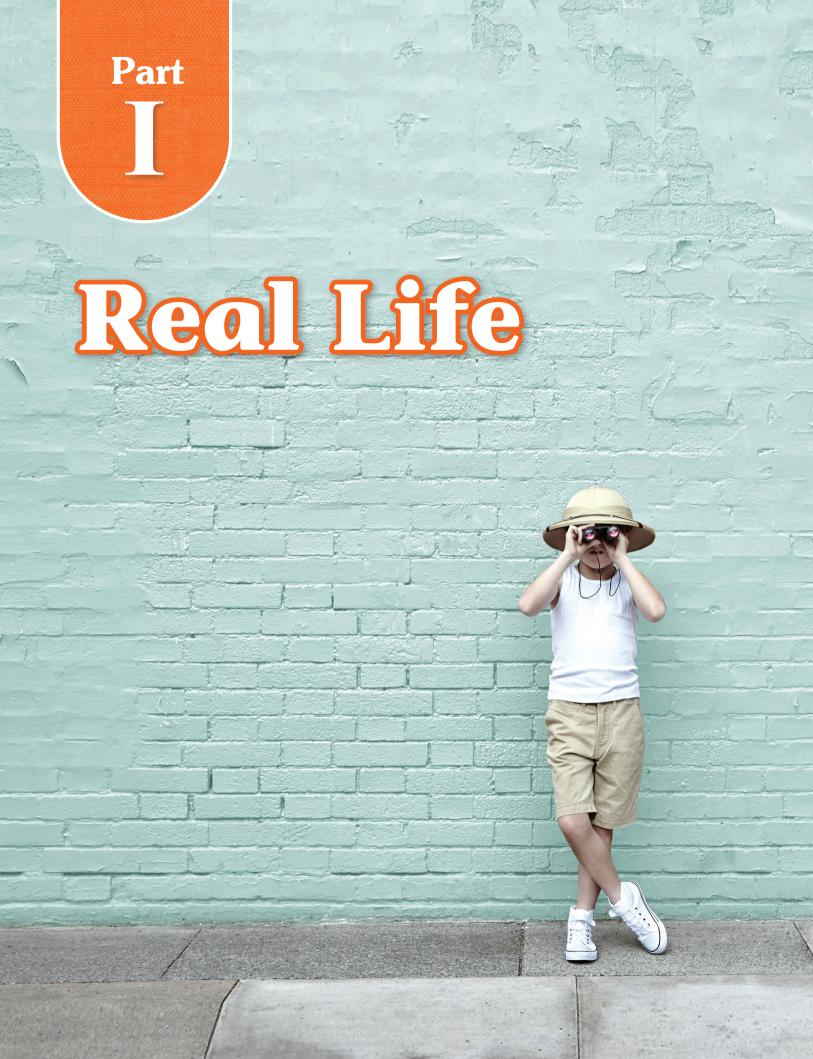
Science Unit 09 The Flag Bet

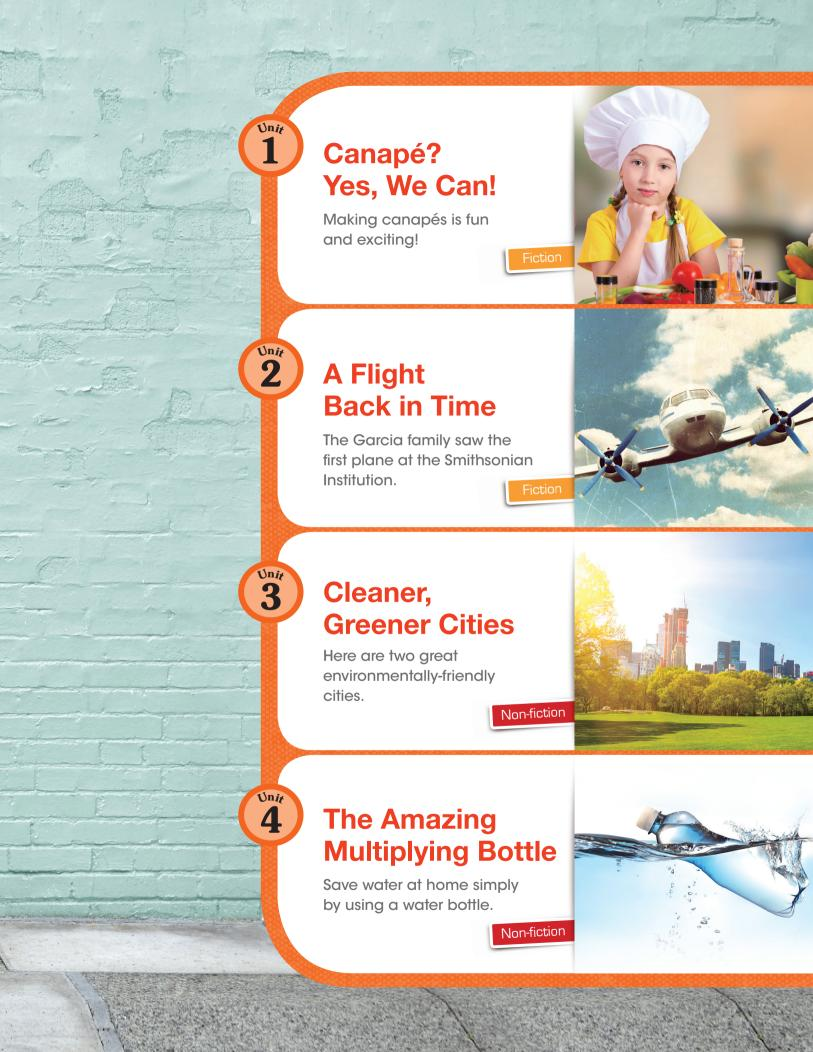
Unit 09	The Flag Bet	Fiction	58
Unit 10	Peace on the Earth	Fiction	64
Unit 11	The Cabbage pH Test	Non-fiction	70
Unit 12	Heart Smart	Non-fiction	76

Nart&PE



•	About My Best Reading	108
•	Word Index	110
•	Scope & Sequence	112








Yes, We Can!



Key Words

⚠ Look and listen. Then repeat the word. 🕞 🗅 🗅



- Fill in the blank to complete the sentence.
 - 1 You can eat the pizza. But don't leave the _____.
 - **2** A is one of four equal parts of something.
 - 3 A _____ is a small piece of bread with cheese, meat, etc. on top.
 - 4 People buy _____ like eggs, flour, and milk at a supermarket.
 - 5 How do you want your egg, fried or _____?
 - 6 Could you _____ this bread by cutting it into thin pieces?



Georgia and Nick were studying. Suddenly, Georgia's stomach growled.

"Ha-ha, I'm hungry too!" Nick laughed.

They opened the refrigerator. It was almost empty.

"Sorry, there's not much," Nick said.

"No worries!" Georgia said.

She found cherry tomatoes and a cucumber. Nick found slices of ham and cheese. There were also some hard-boiled eggs and mayonnaise.



□ **growl** to make a low, rough noise



"Let's make sandwiches," Georgia suggested.

Nick looked in the bread box.

"There are only two slices."

Georgia paused.

"Aha! Let's make canapés!"

"A can of what?"

Georgia laughed. "Just slice the cucumber, cherry tomatoes, and eggs."

She cut off the bread crusts and cut each piece into quarters. Then she added mayonnaise, ham, and cheese.

"Now I get it," Nick said. He added slices of egg, cucumber, and cherry tomato.

Just then, Mom came in with groceries.

"Sorry, there's no food!" she said.

The kids proudly showed her their canapés. (145 words)

Think about it

What would you like to put on your own canapés?











to stop for a short period and then continue pause

proudly in a proud manner

Comprehension

A	W	hat is the passage ma	ainly about?				
	(a)	how to make canapés					
	b	why canapés are so good					
	©	the ingredients of canapé	S				
B	Choose the right one according to the passage.						
	1	Both Georgia and Nick we	ere (worried / hungry).				
	2	The refrigerator at Nick's	had (little / lots of) food.				
	3	At first, Georgia suggeste	d making (sandwiches / fr	ied e	ggs)		
C	CI	hoose the best answe	r to each question.				
	1	1 What did Nick do with the cucumber and cherry tomatoes?					
		a sliced	(b) chopped	© b	ooiled		
	2 How many canapés did they make?						
		a two	(b) four	© e	eight		
	3	What is included in the ca	anapés? (Pick two.)				

(b) cherry tomato

© ham

a crusts

Read the passage again. Then complete the chart below.

How to Make Canapés

- 1. Slice the cucumber, _____, and hard-boiled eggs.
- 2. ____ the bread crusts and cut each piece into
- 3. Add _____, ham, and cheese on the bread.
- 4. Add slices of egg, cucumber, and cherry tomato.

Link to Write

Do you want to make your own canapés? Complete the recipe on your own.

Canapé Time

- What you need:
 slices of bread
- · How to make:
- 1. Cut each slice of bread into quarters.
- 2. Slice
- 3. Add