



Viv Lambert, Mo Choy & Suzanne Gaynor



1 Unscramble and write the words. Then look and number.



1 a cool onctot	cotton T-shirt
2 some odow	for the fire
3 α liks	tie for Grandpa
4 some eterhal	boots
5 some lowo	for a new
scarf	
6 a lsictap	ruler for school
7 a vrlise	clock for Mom's
birthday	
8 a slasg	lamp for my
bedroom	

2 Write true or false.

You can see your face in a silver cup.	true
2 Wood isn't natural – people make it.	
3 Plastic is always hard.	
4 Glass usually breaks when it hits something.	
5 Wool is warmer than cotton.	

3 🖵 Look for things in your classroom. Tell a friend.

Your watch is silver.

There isn't any wood.

4 Choose a way to categorize the new words in your notebook.





4 What's that plate used for?

5 What are the bottles used for?

- ado of silk
- 1 What's the box used for? a It's made of silk.
- 2 What are your gloves made of? b It's used for my ink pens.
- 3 What's your bag made of? c They're used for water or juice.
 - d They're made of wool.
 - e It's used for cake.
- \bigcirc Complete. Then choose another item and tell a friend about it.

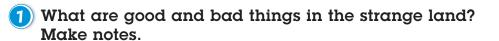
1 What 's	the robot made of	? It 's made of	wood.
2 What 's	this bag used for	? It 's used for	shopping.
3 What	the boots	? They	leather.
4 What	the cap	? It	sports.
5 What	that pen	? It	coloring.
6 What	your sunglasses	? They're	
plastic.			

3 Choose an item from the shopping website. Write a description with made of and used for.

	9
	It's and
Condition:	It's
Description: This is made of	Price: \$



$oldsymbol{1}$ Write another correct word. Then choose, write, and act out.
dress / cake / birthday card / necklace /
Thatlooks great!
Thanks.
Did you make it?
No, I didn't.
2 Read the story in your Student Book. Write F (fantasy) or P (poem).
1 It tells you about what happened in a dream.
2 You can read it with rhythm.
3 There are rhyming words at the end of lines.
4 It has weird creatures like a giant fish made of jell-o.
3) Circle.
1 The boy is awake / asleep now.
2 His boat is made of food / things you can't eat.
3 The queen's castle is very cold / really warm .
4 The queen is nice to / doesn't like the boy.
5 In the strange land, everything is / most things are
good to eat.
Who or what is the boy going to meet on his journey? Think and write.



The boy sailed/visited ...

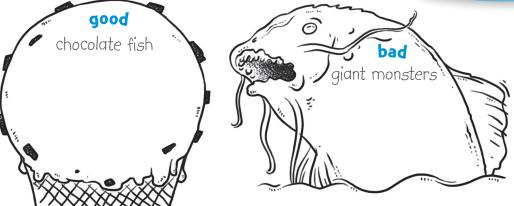
He looked excited/nice ...

My strange land is ...

I don't know where/what he ...

It's an amazing/frightening ...





1, \AAX X	~x~xv									
2 Number the adjective Then match to a now				writing Tool						
a She was a	2 young	beautiful -	boat.							
b This is my	green	small	bird.							
c She wore a	gold	new	crown.							
d In the sky was a	white	paper	monste	er.						
e Suddenly I saw a	big	yellow	queen.							
3 Imagine the queen's diary entry for that day. Write it in your notebook. Use the Story Creator.										
		의 · [라 ·] 라 ㅇ								

There are a lot of ...

The ocean is full of ...

I hope he doesn't ...


I feel worried/happy about ...

Connect to Me	
Do you always do what people tell you to do? Why?/Why not?	
because	





1 Complete with the passive.



	ood 4 eatin thison magic trees. You can talk, but it isn't English!	
☐ Unscramble and write. The state of th	nen talk with a friend.	
1 yellow / bedroom / . / is , My bedroom is painted yello	/ painted / My	
2 in my family / languages	/ are / Two / spoken / .	My bedroom i painted blue.
- / -	ouse, / only eaten / is / cake	Nice! My bedroor painted yellow
4 grown / Vegetables / in m	ny garden / . / are	
5 is / or dad / . / by my ma	om / always made / Lunch	

The food is

is spoken

1 Complete.















Pasta and pesto. Hot or cold, it's delicious – but how is it made? We found out!

You need: a basil plant, garlic, nuts, olive oil, and cheese. First, the best green leaves are 1 pick __picked __from the plant. The brown leaves are 2 remove _____.

The nuts are washed and then they're 3 grind ______. Next, the olive oil, basil leaves, garlic, and nuts are 4 mix ______ into a paste. Finally, the cheese is added. The paste is put into jars and they're 5 deliver ______ to the stores.

and the second s
2) 🖵 Write answers. Then talk to a friend. Do you have the same ideas?
1 Name two things that can be roasted.
2 How is something dried?
3 What's the opposite of opened?
4 Name two things that can be ground.
5 Where's wood collected from?
Name two things that Meat and cocoa beans.

Spelling Central	8	PE	and the second	\mathbf{R}	@		
------------------	---	----	----------------	--------------	---	--	--



Past participles

3 How is the past participle formed? Write the verbs in the correct group. Then write more examples for each group. Who can find most?

close carry find play

ch	aı	ng	e y	y 1	to	i	e
		C	dr	rie	<u>ed</u>		


								+			е	C	ł					
-	-	-	-	-	-	-	-	-	-	-	-	-	-	-	-	-	-	-
-	-	-	-	-	-	-	-	-	-	-	-	-	-	-	-	-	-	-
-	-	-	-	-	-	-	-	-	-	-	-	-	-	-	-	-	-	-

	+ d																			
-	-	-	-	-	-	-	-	-	-	-	-	-	-	-	-	-	-	-	-	
-	-	-	-	-	-	-	-	-	_	-	-	-	-	_	-	_	-	_	-	
-	-	_	-	-	-	-	-	-	-	-	_	-	-	_	-	-	-	-	-	

irregular																					
-	-	-	-	-	-	-	-	-	-	-	-	-	-	-	-	-	-	-	-	-	-
-	-	-	-	-	-	-	-	-	-	-	-	-	-	-	-	-	-	-	-	-	-
-	-	-	-	-	-	-	-	-	-	-	-	-	-	-	-	-	-	-	-	-	-



Read and circle.



Chalk

Chalk is a type of 1 plastic / rock that is 2 made / washed under the ocean. This is too hard to draw with, so it's made into chalk sticks for artists.

The chalk rock is 3 ground / picked into a powder. The chalk powder is 4 roasted / mixed with water and a color pigment to make a 5 paste / pencil. Then the paste is made into thin stick shapes and 6 dried / cooled in an oven.

Oil is sometimes added to artists' chalk to make it softer. And more pigment is added, so the color is darker than chalk that's used for writing on 7 paper / blackboards.

Use your Student Book research to make an Info Card. Write about how things are made.



Is it grown or made?
What happens to it?
What's the product at the end?





- Choose a process, e.g. how paint is made.
- Decide on the number of steps to show.
- Write a sentence for each step and draw a picture.
- Draw arrows between steps so that the order is clear.
- Select and store information on this topic in the Class Info Hub.





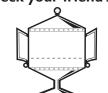
GRAND QUIZ CENTRAL

- I Play with a friend. Choose a character.
- 2 Write a new question to ask your friend.
- **3** Take turns asking. Say the answer, then write it in your notebook.
- 4 If a question is too hard, you can swap! Choose and check (✓) up to three questions. Remember: each swap loses a bonus point!





Check your friend's answers. Then color your jewels and write your score.



Now choose your title:

Quiz Master! I understand this topic well.

Quiz Improver! I don't understand everything.

Quiz Beginner! I need some help.