

# At the Fair

# Lesson 1 Vocabulary

Talk about the picture.

What are these?

They're clowns.

Listen, point, and say. Then quiz a friend.

Listen and point. Then chant.

Move your fingers!

Move your arms!

Move your hands! Hi!

Move your head!

Move your legs!

Move your feet! Goodbye!



### **Lesson 2 Grammar**

1 Listen to Alex and Nancy. Then read and say.



He has big feet.

He doesn't have big hands.

doesn't = does not


Grammar Practice page 108

Look at the clowns. Listen and say True or False.



**Guess the Robot** 

It has three heads.



Workbook page 58

fingers

Look and circle.

Dan helps May.

Yes, he does. / No, he doesn't.















Look, read, and check (🗸). Who is careful?



1 Dan



2 Sally



3 Alex

## Lesson 4 Vocabulary





Listen, point, and say. Then quiz a friend.

















Listen and point. Then point and sing.

### **Point to Your Face!**

Point to your head - one!

Point to your eyes – one, two!

Point to your nose - one!

Point to your ears

- one, two!

Point to your mouth. This is fun!

Point to your hair.

Point to your teeth, too!


Point to your hair, eyes, nose, ears, mouth, head, and teeth!

Phew!

Watch your partner. Say the words in order.

Nose, ears, mouth, eyes!











(**b**) Grammar

Does it have big eyes? Yes, it does.

No, it doesn't.

Grammar Practice page 108





### Three Questions



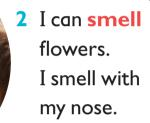
Workbook page 61



- Look. What do you see in the garden?
- Read the text. What are the five senses?

The Five Senses

1 I'm in the yard. I can see a tree. I see with my eyes.



3 I can hear the birds. I hear with my ears.

> I can **touch** the orange. I touch with my hands and fingers.

5 I can smell the orange. I can taste the orange, too. Mmmmm. Yummy!

6 We have five senses. We see, we smell, we hear, we touch, and we taste.



- Read the text again.
  - Match the words with the parts of the body.
    - 1 see







2 hear

3 smell

4 taste

5 touch







**Project** Draw pictures of your favorite things to see, smell, hear, touch, and taste.



Share it! Talk about your picture with the class.

I see my bed.




**Share at Home** 

Say what you see, smell, hear, touch, and taste in your house.



### Listen, point, and chant.







### Listen and repeat. Then read and say.

1 P	Р	Q	q	R	r
<b>2</b> q	R	ρ	r	P	Q
DEVIEW					
3 N	0	M	K	L	J
4 1	m	n	o	j	k











**4** p q r









One purple pencil, Two purple rings, and Three purple penguins Are very strange things!





Play Race to Win! Use the language from Unit 6.



m\_uth

Does she have ...?

It has ...

Name it.

Does it have ...?

Spell it.



Lose a turn!



Spell it.

Name it.

It doesn't have ...

Name it.

### **How to Play**

- Flip a coin. Move one or two spaces.
- 2 Look, read, and answer.
- 3 Don't know? Lose a turn.
- 4 Finish first to win!



Workbook page 65









Spell it.





### Share the World 3

1 Look at the pictures. What do koalas eat?

Read the text. Where does the baby koala live?



3 The mother koala has a pouch. The baby koala lives in the pouch. Baby koalas are very small!





4 Koalas are small and cute, but they have big teeth and big claws. Don't touch a koala!



3 Read and circle Yes or No.

1 Do koalas live in trees?	Yes / No
2 Do they eat oranges?	Yes / No
3 Do they have big teeth?	Yes / No
4 Are they good pets?	Yes / No

Share Your World What's your favorite animal?

Draw it in your Workbook.



# Exam Practice 3

# Listening

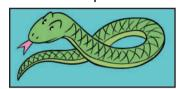



**Starters** 

Listen and tick ( ) the box. There is one example.

### Example

What is the pet?














### Questions

1 What fish is it?





В











2 What doll is it?





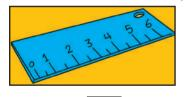









3 What is in the backpack?













# Reading and Writing

2 Look at the pictures. Look at the letters. Write the words. There is one example.

### Example



mouth

t m h u o

### Questions



.....

hfsi



.....

ete f




.....

hrai



.....

rdsipe



•••••

kenas