# Contents

Welcor	<b>ne</b> pages 3-6
Unit 1	The Natural Worldpages 7-15 Unit 1 Reviewpages 16-19
Unit 2	Life in the Past
Unit 3	Try Something New pages 33–41 Unit 3 Review
Unit 4	Outdoor Adventures pages 46–54 Unit 4 Review
Unit 5	Living in the City pages 59–67 Unit 5 Review
Unit 6	Protect Our Planet
Unit 7	Design Time pages 85-93 Unit 7 Review pages 94-97
Unit 8	All About Moneypages 98–106 Unit 8 Reviewpages 107–110
Unit 9	Let's Eat pages 111–119 Unit 9 Review
Mid-Ye	ar Review
End-of	-Year Review pages 126-127

# Welcome

### Lesson 1 New Friends



### Match the questions about Sophie to the answers.

- 1 Where's she from?
- 2 What's she like?
- 3 What does she like doing?
- a She's friendly and curious.
- b She likes visiting museums.
- c She's from Boston in the USA.





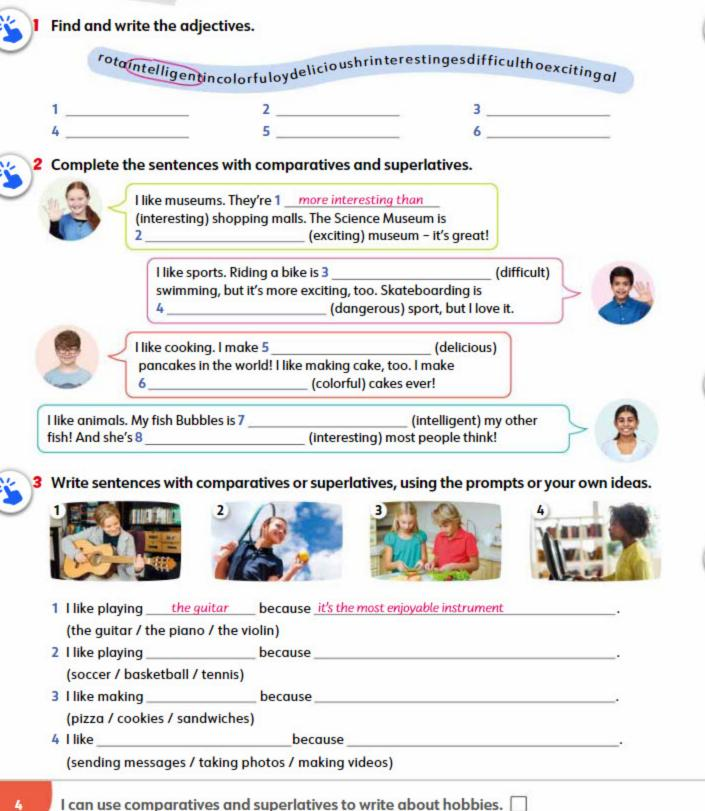
### 2 Read about Mateo, Lucía, and Amit on Student's Book page 5 again. Answer the questions.

1 Where's Mateo from?	
2 What's he like?	
3 What does Mateo like doing?	
4 Where's Lucía from?	
5 What's she like?	
6 What does Lucía like doing?	
7 Where's Amit from?	
8 What's he like?	
9 What does Amit like doina?	

### 3 Write a profile for you. Then draw or paste a picture.

ABOUT PHOTOS MESSAGE	2
Name:	
Age: Birthday:	
Nationality:	
Hometown:	
Personality:	
Favorite hobby:	

### Lesson 2 | Grammar

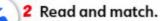




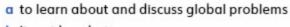
Read the text on Student's Book page 7 again. Check (✓) the information that the text *doesn't* tell you about.

- 1 Reasons to join the club
- 2 Ways to communicate with other members
- 3 Which countries other members come from
- 4 Important points to remember when communicating





- Reasons to join The Amazing Exchange Club \_\_\_\_and \_\_\_
- 2 Ways to communicate in the club
  - \_\_and \_\_\_
- 3 Important points to remember \_\_\_\_and \_\_\_\_
- 3 Answer the questions.
  - 1 What do you think is the most exciting thing about the Amazing Exchange Club? Why?
- 2 How can the club help you communicate with others?
- 3 Do you think it's a good idea to share information online? Why / Why not?
- 4 Do you think it's good to connect with students from other countries? Why / Why not?



- b live video chats
- c to be polite and friendly
- d emails and messages to other members
- e to find out about other countries and cultures
- f make sure the information you post is true

Lesson 3 | Reading

### Lesson 4 | Listening







a traveling by plane \_\_\_\_ d scuba diving





b snorkeling \_\_\_\_

e walking in the countryside \_\_\_\_





c riding a horse \_\_\_\_ f sleeping in a hammock



(1) 0.01 Listen again. Complete the sentences.

1 Lucía and Mateo are meeting people from different <u>countries</u>.

- 2 The first team topic is \_\_\_\_\_\_ activities.
- 3 Lucía hasn't been scuba \_\_\_\_\_, but she'd like to learn.

4 Mateo has visited an island and slept in a \_\_\_\_\_.

5 Lucía is excited about the \_\_\_\_\_ trip.

6 Mateo and Lucía are going to visit the USA at the end of the \_\_\_\_\_\_.


Write about your life experiences. Use the vocabulary in Activity 1 or your own ideas.

1 l've	
2 I've never	
3	
4	
5	
6	

# **The Natural World**

### Lesson 1 | Vocabulary







2 Match the words to the definitions.

1 stream 2 sand dune

3 coral reef

4 rainforest

5 grasslands

6 canyon

- a open areas covered with grass
- b a hard habitat that grows in the ocean
- c a deep cut in the rocks, often with a river at the bottom
- d a hill of sand
  - e an area with trees where it rains a lot
  - f a very small, gentle river

### 3 Which places do you prefer? Write and say why.

1 rainforest / desert

I prefer the rainforest because the desert is very dry.

- 2 ocean / volcano
- 3 coral reef / valley
- 4 canyon / sand dunes
- 5 grasslands / stream

Past Progressive + Simple Past

### Read and choose.

### Hi, Tom! How is your school project going?

Great! I 1 was reading / read about the Gobi Desert when I found some fun facts about camels.

Cool! I 2 looked / was looking for photos of the rainforest when I 3 was discovering / discovered some amazing facts about snakes! Now I'm reading about snakes ... 2 a

> My friends 4 searched / were searching for information about the Pacific Ocean when they 5 saw / were seeing some colorful photos of tropical fish. They sent me a photo – look!

Awesome!

### Read and complete the text with the correct form of the verbs.

### Monday, June 6th

### Complete the sentences with the correct form of the verbs. Use the prompts.

see / small monkey see / snake	camera / break hear / a loud noise	fall / on the path find / a coral reef	
1 I was walking	(walk) by the side of the stream_	when I saw a small monkey	
2 1	_ (try) to take a photograph		
3 I	_ (run) very quickly		
4 They	(eat) lunch in the park		_
5 They	(not / pay) attention		
6 She	(swim) in the ocean		

### Adjectives with -ful and -less



Read the Word Work box. Then find and write the words with -ful or -less from Student's Book pages 12-13.

Word Work: Adjectives ending in -ful or -less We can make new words by adding -ful or -less. -ful usually means with and -less usually means without. hope → hopeful / hopeless care → careful / careless

### 2 Complete the words with -ful or -less.

- 1 This great book about the Gobi Desert is really use\_\_\_\_\_
- 2 This computer doesn't work. It's use\_\_\_\_\_
- 3 Pedro told me a lot about the project. He was very help\_\_\_\_
- 4 The weather looks good. We are hope\_\_\_\_\_ that it won't rain!
- 5 I fell and hurt my foot. I felt help\_\_\_\_
- 6 Jo's homework had a lot of mistakes. She was very care\_\_\_\_\_.

### 3 Read and complete the sentences.

		how to do my	homework. H	e was verv		
				1		-
as		when I was	crossing the	street – I didn	't check for traffi	c first.
phone die	dn't work o	at the top of the	e volcano. It v	was		
ent a lot o	of time on	my project, so	l'm	th	at I'll get a good	grade
e website	was very _		because	it had all the	information I ne	eded.
nen we wa	Iked along	g the steep pat	h, we had to	be very		
)	phone dia ent a lot a website en we wa	phone didn't work o ent a lot of time on website was very _ en we walked along	phone didn't work at the top of the ent a lot of time on my project, so website was very en we walked along the steep pat	phone didn't work at the top of the volcano. It v ent a lot of time on my project, so I'm website was very because	phone didn't work at the top of the volcano. It was the ent a lot of time on my project, so I'm the website was very because it had all the en we walked along the steep path, we had to be very	as when I was crossing the street – I didn't check for traffi phone didn't work at the top of the volcano. It was ent a lot of time on my project, so I'm that I'll get a good website was very because it had all the information I ne en we walked along the steep path, we had to be very

- 3 Who is your most helpful friend?4 What makes you feel hopeful?
- 5 Which technology is the most useful?



Lesson 3 Word Work

### Lesson 4 | Explore the Story

# Ants and the Grasshopper

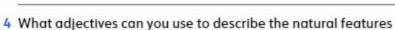
1

- Remember the story. Number the events in order.
- a The grasshopper asked the ant what it was doing.b The ants continued to spend their summer taking food to their nest.
- c The grasshopper decided to change his behavior.
- d The grasshopper was enjoying a meal when he saw some ants.
- e Winter arrived and the grasshopper had no food.
- f The ants took care of the grasshopper.
- g The grasshopper told the ant why he didn't agree with him.

### Read the fable on Student's Book pages 12-13 again. Write answers to the questions.

- 1 What was the grasshopper doing at the start of the story?
- 2 Why did one of the ants drop the seed he was carrying?
- 3 Why were the ants spending all their time collecting food?
- 4 Why was the grasshopper sleeping in the snow?
- **3** (CRITICAL THINKING) Answer the questions.
  - 1 Why do you think the ants helped the grasshopper?
  - 2 What lesson do you think the grasshopper learned?
- Who are you more like, the ants or the grasshopper? Explain why.

I'm more like the



in picture a?

in picture b?\_\_\_\_\_

3 (1) [EXAM PRACTICE] Listen and look at the pictures in Activity 2. What did they do on their vacation? Choose the correct picture.



Label the picture of the natural features. Use the words below.

flat grassy muddy rocky sandy steep

# **MY FAVORITE PLACE**



- 2 Look at the pictures. Read and make notes.
  - 1 What do you think the children are doing in each picture?

2 Do you think they're having a good time? Why / Why not?

3 Are the children different or the same in each picture?











**Questions: Past Progressive + Simple Past** 

### Unscramble and write the questions.



1 What / doing / when / you saw the clouds / you /were 2 going / Where / the storm started / when / you / were 3 was / doing / What / when / your family / they saw the storm

4 when / Where / your sister / was / the tree fell / going

5 your dad / What / he escaped / doing / when / was

### Complete the interview with the correct form of the verbs.

## THE ADVENTURE INTERVIEW

Daniel Duarte is just back from an amazing trip to a rainforest in Brazil. When he was there, he had a scary experience with a snake.

0	
1	X
T	A.
Sale I	11 1958

What were ye	ou 1 (do) wh	en you saw the coral snake?
Where were	you going when it 2	(appear)?
What 3	the snake	(do) when you saw it?
What 4	your friends	(do) when you 5

when

when

2	Write auestions using the past simple and the past progressive
-	While duestions using the bast simple and the bast broalessive



1 What

2 What

3 Where







?	I was taking a shower.
	5

### ? We were swimming.

(see) the snake?

2 the size of humpback whales

humpback whale hyperlink.

1 what humpback whales eat

3 a list of cities near the ocean



Remember the text. Check (
</ ) the kind of information you think you would find in the

- Which animal ...
  - 1 travels further than any other mammal?
  - 2 spends half a year in each place?
  - 3 moves from the tropical ocean to the north?
  - 4 has their babies on the coast?
  - 5 usually lives in the forest?
  - 6 doesn't like cold weather?



4 facts about other kinds of whales

5 how long humpback whales live

6 the sounds humpback whales make





- Watch the video again. Circle the correct answer.
- 1 Red crabs migrate on land / in the ocean.
- 2 Each female crab gives birth to 10,000 / 100,000 babies.
- 3 Adult crabs leave their babies as soon as they are born / after 3-4 weeks.
- 4 The babies return to land after 3-4 weeks / 9 days.
- 5 The whole trip takes about 9 days / 19 days.

### Write an email to a friend. Share some ways to help animals that live in your local area.

$\square \land \square \square \Rightarrow$	
To:	
From:	
3	
2	
3	

## 4 What

She was talking on her phone.

They were going up the volcano.







### Lesson 8 | Speaking

### Read and choose.

- 1 Did I tell you about / of the time I went deer watching?
- 2 I went to / in Vermont on vacation with my family. 3 You 'll never / 're going to guess what happened!
- 4 We were waiting what / when two deer arrived.
- 5 Suddenly / Just one of them ran towards us.
- 6 Eventually / Lastly a helicopter rescued us!
- 3 Read, think, and write notes for a story about an exciting event.
  - 1 Where were you at the beginning of the story? Who was with you?
  - 2 What were you doing when the event in the story started?
  - 3 What happened in the middle of the story?
  - 4 What happened at the end of the story?
  - 5 What was the result of what happened in the story?
- 4 Complete the notes for the story you're going to tell. Look at your answers in Activity 3.

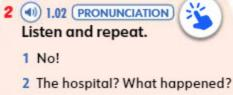
Did I tell you about the time		
		You'll never guess what happened!
l was	when	
After a while/Suddenly,		
Eventually,		

5 Look at the checklist and check (

### Decide:

- what information to include.
- on the order of events.

- Be ready to:
- give background information. show interest.



**Communication Skills** 

- 3 What did you do?
- 4 Broke his leg?





### **Communication Skills**

### Plan

1 Think about a story with a strong ending. Complete the flowchart.

At home? On vacation? At school?	Friends? Family? Strangers?	Find something? Something bad happens? →
End	Result	Hurt? In danger? Stuck somewhere?

### 2 Look at your ideas Activity 1. Write notes for your story.

Middle				
What is the p	roblem?			
What happen	is next?			
End				
How do the c	haracters solve the p	problem?		

### Write

3 Now write a draft of your story in your notebook. Use your notes from Activity 2.



### Unit 1 Review

### Read and choose.

1 a very hot, dry place with little water 2 a mountain that can be dangerous 3 somewhere with a lot of trees where it rains a lot 4 somewhere steep and rocky, often with a river at the bottom 5 a really large sea 6 a place for walking

### desert / sand dune volcano / vallev rainforest / grasslands valley / canyon coast / ocean path / coral reef

### 2 Read and complete the dialogue.

muddy grassy stream rocky ocean steep coast sand dunes

- A: What is the area where you live like?
- B: I live on a farm. Our house is on the 1 , so I can see the fishing boats every morning.
- A: Cool! I live by a very dry and 2 \_\_\_\_\_ canyon, so we don't have any green or 3 areas at all. There's a very
  - 4 \_\_\_\_\_path to the bottom, which is difficult to walk down.

In the winter, it's very 5 because it rains so much here, but in the summer there's only a small 6 . There

aren't any fish in it!

- B: I'd love to visit! You can visit me, too. We can run up the
  - 7 by the beach. It's fun.

A: And I can swim in the 8 ... sounds great!

### 3 Complete the definitions for the words you didn't use in Activity 1.

- 1 A is a hill on the coast.
- 2 A is land next to the ocean.
- 3 A is a low area between mountains.
  - are areas covered with grass.
  - are underwater structures where fish live.



### Read and choose the correct form of the verbs.

### A Walk in the Desert

Last year, my family and 1 went / were going to Dubai on vacation. We 2 walked / were walking up the sand dunes when my sister fell and hurt her arm. We were sitting in the sand when a car 3 was appearing / appeared. A man jumped out and helped my sister. He was very kind! We 4 didn't look /weren't looking when he suddenly disappeared. The man 5 was leaving / left before we could say "thank you." It was a crazy day, but we had fun!



### Complete the dialogue with the correct form of the verbs.

- A: What 1 \_\_\_\_\_ (do) when the school bell rang? B: 12 \_\_\_\_\_ (get ready) to go to my next class. A: Where 3 \_\_\_\_\_ (go) when I 4 \_\_\_\_\_ (see) you? B: I 5 \_\_\_\_\_ (go) to get my homework for the next class. A: What 6 \_\_\_\_\_ (wear) when you 7 \_\_\_\_\_
  - (leave) the classroom?
  - B: My sunhat ... That's silly! I don't need it inside.

### Unscramble and write the questions. Look at the pictures and write answers.

1 doing / called / you / when / he / was / What

	Q:	_?
	A:	_
2	they / were / when / Where / them / saw / you / going	
	Q:	_?
	A:	_
3	the dog / chasing / What / was / when / was / it / in the park	
	Q:	?
	A:	_
4	when / you / started / Where / walking / were / it / to rain	1
	Q:	_?
	Δ.	





### Think About Unit 1



## Unit 1 Exam Practice

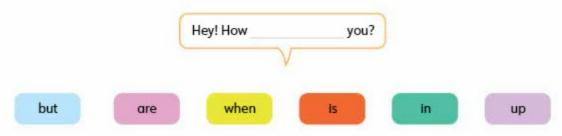
## Exam Tip: Reading and Writing, Part 5

Read the text quickly first to understand the main idea. Think about what kind of word is missing in each gap. For example,

- is it a verb (is, are, has)?
- is it a preposition (in, on, up)?
- is it a linking word (but, when)?

Read the sentence with the gap more than once. Do you understand the main idea?

### 1 Look at this sentence. What kind of word is missing? How do you know?



### 2 Read and complete. Write one word in each gap.

6 ≤ ≥		1
o: Jenna		
rom: Sally		
Hey! How (0)	you? My family ar	nd I went to Italy this summer!
We visited a famou	ıs volcano – Etna. The path w	as very steep, but we walked
all the way up. The	whole volcano looks cool – it	's really black and very rocky.
l loved (1)	! We (2)	feeling very tired when
we got to the top.	But there's a nice café there s	o we had a delicious drink. I
(3)	looking out of the window (	4) I saw fire
coming from the vo	olcano! We were scared, but i	t was fun, too.
Write soon and tell	(5) your nev	ws!

3 Check your answers with a partner. Did you follow the advice in the Exam Tip box?