Nice to Meet Youl

Q 🛃 1. Look and trace.

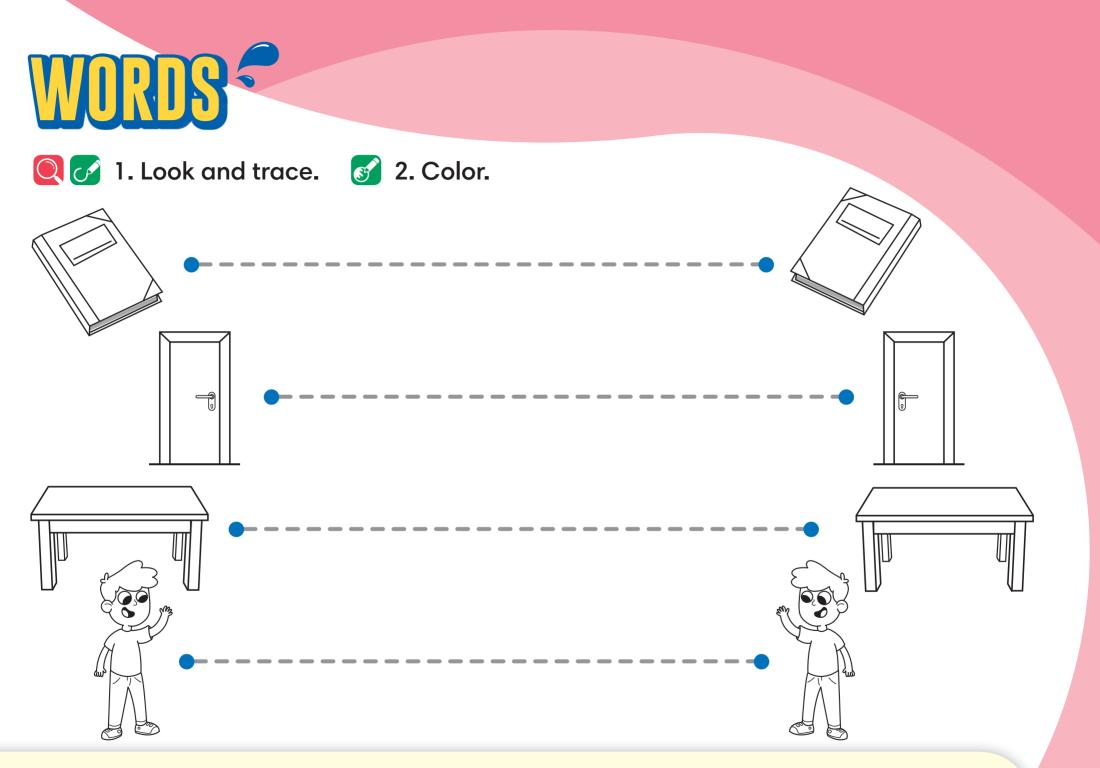




ACTIVITY BOOK



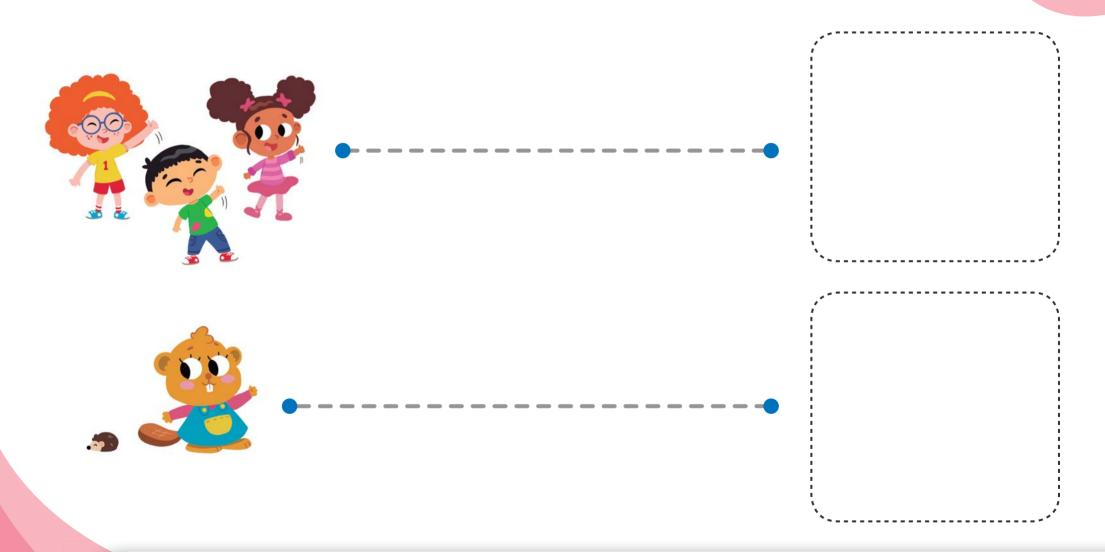
Lesson 1: Unit Introduction Words: door, desk, teacher, book



Lesson 2: Vocabulary Presentation Words: book, door, desk, teacher



✓ 1. Trace. Q See 2. Look, cut, and glue the correct images.



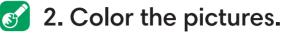
Lesson 3: Grammar Presentation Words: *hello, Tony, Lulu, Ana, Bonnie, Harry*








 \bigcirc 1. Look and color the correct face. \bigcirc 2. Color the pictures.







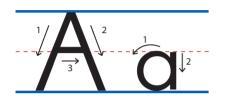


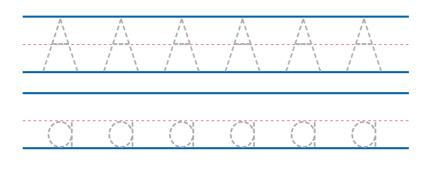
Lesson 5: Values Values: Greetings

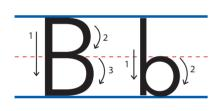
Words: hello, friend, school

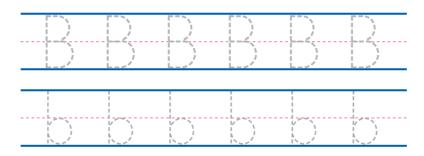


🔍 🗹 1. Look and trace. 🛛 💕 2. Color.



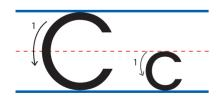


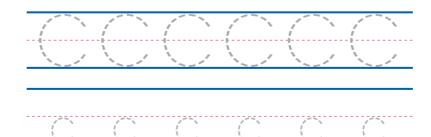















Lesson 6: Phonics Phonics: Aa, Bb, Cc

Words: apple, boy, cow



😰 🜈 1. Count and trace. of 2. Color.



ala.


- ke

a ka

25

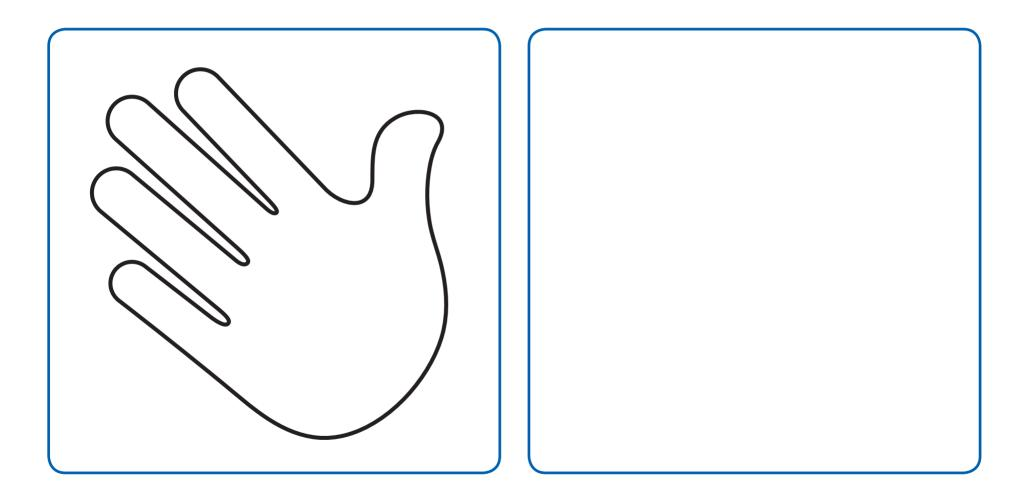


💽 룴 1. Look and color.






 \checkmark 1. Color the hand. \checkmark 2. Trace and color your own hand.



Lesson 9: Project Project: Waving hand





Sentences: Hello! My name is Lulu. Nice to meet you. This is a desk.